

# “Gambler’s ruin problem and bi-directional grid constrained trading and investment strategies”

## AUTHORS

Aldo Taranto  <https://orcid.org/0000-0001-6763-4997>

Shahjahan Khan  <https://orcid.org/0000-0002-0446-086X>

## ARTICLE INFO

Aldo Taranto and Shahjahan Khan (2020). Gambler’s ruin problem and bi-directional grid constrained trading and investment strategies. *Investment Management and Financial Innovations*, 17(3), 54-66.  
doi:[10.21511/imfi.17\(3\).2020.05](https://doi.org/10.21511/imfi.17(3).2020.05)

## DOI

[http://dx.doi.org/10.21511/imfi.17\(3\).2020.05](http://dx.doi.org/10.21511/imfi.17(3).2020.05)

## RELEASED ON

Friday, 14 August 2020

## RECEIVED ON

Wednesday, 24 June 2020

## ACCEPTED ON

Monday, 27 July 2020

## LICENSE



This work is licensed under a [Creative Commons Attribution 4.0 International License](https://creativecommons.org/licenses/by/4.0/)

## JOURNAL

"Investment Management and Financial Innovations"

## ISSN PRINT

1810-4967

## ISSN ONLINE

1812-9358

## PUBLISHER

LLC “Consulting Publishing Company “Business Perspectives”

## FOUNDER

LLC “Consulting Publishing Company “Business Perspectives”



NUMBER OF REFERENCES

35



NUMBER OF FIGURES

9



NUMBER OF TABLES

0

© The author(s) 2025. This publication is an open access article.



## BUSINESS PERSPECTIVES



LLC "CPC "Business Perspectives"  
Hryhorii Skovoroda lane, 10,  
Sumy, 40022, Ukraine  
[www.businessperspectives.org](http://www.businessperspectives.org)

**Received on:** 24<sup>th</sup> of June, 2020

**Accepted on:** 27<sup>th</sup> of July, 2020

**Published on:** 14<sup>th</sup> of August, 2020

© Aldo Taranto, Shahjahan Khan, 2020

Aldo Taranto, Researcher in Mathematics and Statistics, School of Sciences, Faculty of Health, Engineering and Sciences, University of Southern Queensland, Toowoomba, Queensland, Australia. (Corresponding author)

Shahjahan Khan, Ph.D., Professor of Statistics, School of Sciences, Faculty of Health, Engineering and Sciences, University of Southern Queensland, Toowoomba, Queensland, Australia.



This is an Open Access article, distributed under the terms of the [Creative Commons Attribution 4.0 International license](https://creativecommons.org/licenses/by/4.0/), which permits unrestricted re-use, distribution, and reproduction in any medium, provided the original work is properly cited.

### Conflict of interest statement:

Author(s) reported no conflict of interest

Aldo Taranto (Australia), Shahjahan Khan (Australia)

# GAMBLER'S RUIN PROBLEM AND BI-DIRECTIONAL GRID CONSTRAINED TRADING AND INVESTMENT STRATEGIES

## Abstract

Bi-Directional Grid Constrained (BGC) trading strategies have never been studied academically until now, are relatively new in the world of financial markets and have the ability to out-perform many other trading algorithms in the short term but will almost surely ruin an investment account in the long term. Whilst the Gambler's Ruin Problem (GRP) is based on martingales and the established probability theory proves that the GRP is a doomed strategy, this research details how the semimartingale framework is required to solve the grid trading problem (GTP), i.e. a form of BGC financial markets strategies, and how it can deliver greater return on investment (ROI) for the same level of risk. A novel theorem of GTP is derived, proving that grid trading, whilst still subject to the risk of ruin, has the ability to generate significantly more profitable returns in the short term. This is also supported by extensive simulation and distributional analysis. These results not only can be studied within mathematics and statistics in their own right, but also have applications into finance such as multivariate dynamic hedging, investment funds, trading, portfolio risk optimization and algorithmic loss recovery. In today's uncertain and volatile times, investment returns are between 2%-5% per annum, barely keeping up with inflation, putting people's retirement at risk. BGC and GTP are thus a rich source of innovation potential for improved trading and investing.

## Keywords

probability, ruin, gambler, semimartingales, martingales, stopping, bi-directional

## JEL Classification

G11, G14, G17

## INTRODUCTION

There are numerous tales and claims from gamblers (or traders) with an "infallible" strategy that will beat the house (or market) and guarantee riches. However, one rarely sees long-term independently audited evidence of these people making positive net profits from the strategy itself but instead from examples such as selling copies of their books or courses. One trading strategy that is entirely different to these and many other strategies is the so-called (Bi-Directional) grid trading strategy (or grid trading for short) that can start to generate large profits quickly, but can also lead to sudden ruin, a problem which is referred to as GTP. However, to dismiss grid trading as a doomed GRP strategy with no benefit would be a gross over-simplification of the resulting stochastic system. A novel theorem and resulting methodology are developed to estimate and quantify this risk of ruin for grid trading systems, which are related to hedging and portfolio optimization. This paper shows that GTP is more complex and yet more profitable than GRP.

The GRP, defined formally in the Literature Review section, involves one of the most popular betting strategies, the so-called Martingale Strategy (not to be confused with Martingales of Probability Theory). In its simplest form, this involves the gambler winning \$1 from the ca-

sino if a coin is facing up (U) and loses \$1 if the coin is facing down (D). When the gambler is faced with one or more consecutive losing moves, they double their bet,  $2^n$  as shown in Figure 1.

It is clear that such a strategy would eventually work if a fair coin was involved as sooner or later, one's coin side would come up, depending on the size of one's bankroll and the casino's betting limits, otherwise ruin is inevitable.

The GTP, on the other hand, in its simplest form, involves the simultaneous placement of long and short orders at equally spaced horizontal grid levels. Trades are closed at the next nearest grid level when they are in profit. This means that no matter where the market price moves to, it will trigger two new trades that form a hedge, close down a previous trade now in profit, and carry its losing trades(s) as shown in Figures 2 and 9.

Given that financial markets are range bound (horizontally) most of the time, around 70%-80% of the time (Pukthuanthong-Le, Levich, & Thomas, 2007 and the references within), then grid trading will work most of the time. Periods of an initial trend that reverts back to the mean (i.e. exhibiting mean reversion) also plays to the strengths of grid trading, as it can also be considered as a form of ranging (albeit on a diagonal range).

Grid trading is referred to as GTP because its weaknesses are revealed when markets have explosive strong trends, in which the losing trades grow faster than the winning trades and can lead to ruin if some of the trades are not closed down in time. Likewise, momentum strategies take advantage of how a trend tends to 'run out of steam' towards the end of its run. Whilst the start and end of a trend cannot be predicted consistently over time, GTP can benefit from momentum indicators as an early warning sign as to when a trend is about to end and therefore serves as a trigger to commence grid trading.

## 1. LITERATURE REVIEW

To the best of the authors' knowledge, there are only informal definitions of grid trading available within all the references on the subject matter (DuPloy, 2008, 2010; Harris, 1998; King, 2010, 2015; Admiral Markets, 2017; ForexStrategiesWork.com, 2018). These are not rigorous academic journal papers but instead informal blog posts or software user manuals. Even if there were any academic worthy results found on grid trading, there is a general reluctance for traders to publish any trading innovation that will help other traders and potentially erode their own trading edge.

Despite this, grid trading can be expressed academically as a discrete form of the Dynamic Mean-Variance Hedging and Mean-Variance Portfolio Optimization problem (Schweizer, 2010; Biagini, Guasoni, & Pratelli, 2000; Thomson, 2005).

There are many reasons why a firm would undertake a hedge, ranging from minimizing the market risk of one of its client's trades by trading in

the opposite direction, through to minimizing the loss on a wrong trade by correcting the new trade's direction whilst keeping the old trade still open until a more opportune time. This research extends the traditional 2-trade hedge to any number of trades.

Another academic framework for grid trading is the consideration of the series of open losing trades in a grid system as a portfolio of stocks. The Merton problem – a question about optimal portfolio selection and consumption in continuous time – is indeed ubiquitous throughout the mathematical finance, economics and econometric literature. Since Merton's seminal paper in 1971 (Merton, 1971), many variants of the original problem have been put forward and extensively studied to address various issues arising from economics. For example, Fleming and Hernández Hernández (2003) considered the case of optimal investment in the presence of stochastic volatility. This paper examines the concept that certain losing trades should be closed at certain points in time to optionally grow the portfolio (Davis,

Norman, 1990; Dumas & Luciano, 1991), and more recently Guasoni and Muhle-Karbe (2012) and Muhle-Karbe and Liu (2012) addressed optimal portfolio selection under transaction costs. Rogers and Stapleton (2002) considered optimal investment under time-lagged trading. Vila and Zariphopoulou (1997) studied optimal consumption and portfolio choice with borrowing constraints.

Having reviewed the literature on the GTP and noting that GRP is a reasonable (albeit naive) base case for GTP, the literature for GRP are now reviewed. Originating from correspondence of Pascal and Fermat in 1656 (Edwards, 1983), the GRP regards the game of two players engaging in a series of independent and identical bets up until one of them goes bankrupt, i.e. ruined.

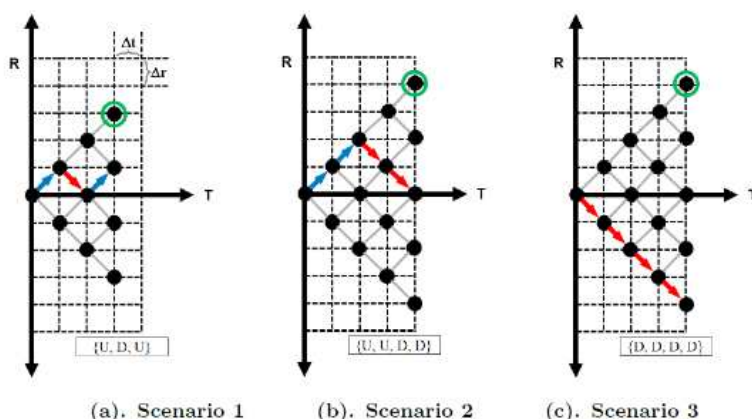
The general gambler's ruin formula, which regards the chances of each player winning, was shown by Abraham De Moivre (1712). A derivation of this formula may be found in Feller (1968). Different formulae for this were obtained afterward by Montmort, Nicolaus Bernoulli, as well as Joseph-Louis Lagrange. Many 1-Dimensional generalizations of the GRP have also been researched. For example, Lefebvre (2008) studied the case of some specific sequences, later this was extended to any sequences in El-Shehawey (2009). Variations of classical problem with ties allowed were considered in, for example, Lengyel (2009a, 2009b). Some of the articles studied both

the ruin probability and duration of the game, whereas most papers studied only duration of the game. Some generalizations to a higher dimension were studied in Rocha and Stern (2004), Kmet and Petkovsek (2002). In the GTP context, Player A (or gambler) is the Trader, and Player B (or casino) is the Brokerage firm.

It is even more clear that the gambler is more likely to win in the long term if the coin is biased towards their chosen coin side. However, since the gambler does not have access to infinite capital and that the casino has a betting limit, ruin is almost surely inevitable (De Moivre, 1712; Shoesmith, 1986). It is an example of what has recently become known as the Taleb Distribution (Wolf, 2008), i.e. a strategy that appears to be low-risk in the short term, bringing in small profits, but which will periodically experience extreme losses. When one does encounter a series of losses, doubling the bet each time, one's final bet will be far greater than the small wins one would obtain when the system works in one's favor.

## 2. METHODS

The Binomial Lattice Model (BLM) will now be formalized as a basis for GRP (Figure 1) and GTP (Figure 2). Without any loss in generality, only discrete one-dimensional simple random walks (SRW) on the lattice are used, as illustrated in Figure 1.



Note:  $\Delta t \in T$ ,  $\Delta r \in R$  and the green circled positions represent where the gambler needs to arrive at for that point in time to maintain their profit target. U = Up, D = Down.

(a). Gambler has 1 losing toss so needs to double  $2^1 = 2$  to restore their profit.

(b). Gambler has 2 losing tosses so needs to double  $2^2 = 4$  to restore their profit.

(c). Gambler has 4 losing tosses so needs to double  $2^3 = 8$  to restore their profit.

**Figure 1.** Three discrete random walks in GRP

## 2.1. Gambler's Ruin Problem (GRP) methodology

**Theorem 1. Gambler's Ruin Problem (GRP)** (S. Song & J. Song, 2013). Two Players, A and B, have a total of  $n$  coins between them. Player A starts with  $i$ -coins,  $1 \leq i \leq n-1$ , and makes a series of independent 1 coin bets each having probability  $p$  of winning 1 coin and  $q$  of losing 1 coin. The game ends when Player A loses all of their coins or when their goal of winning  $n$  coins is reached. The objective is to determine Player A's ruin probability, that is, the chance of reaching state 0 assuming Player A begins with  $i$ -coins. The probability that Player A will own all the  $n$  coins,  $P(A_i)$ , if Player A starts with  $i$  coins and Player B starts with  $n - i$  coins is given by:

$$P(A_i) = \begin{cases} \frac{i}{n}, & p = \frac{1}{2} \\ 1 - \left(\frac{q}{p}\right)^i, & p \neq \frac{1}{2} \end{cases} \quad \forall i \in \{1, 2, \dots, n\} \quad (1)$$

and the probability that Player B will own all the  $n$  coins,  $P(B_i)$ , if Player A starts with  $i$  coins and Player B starts with  $n - i$  coins is given by:

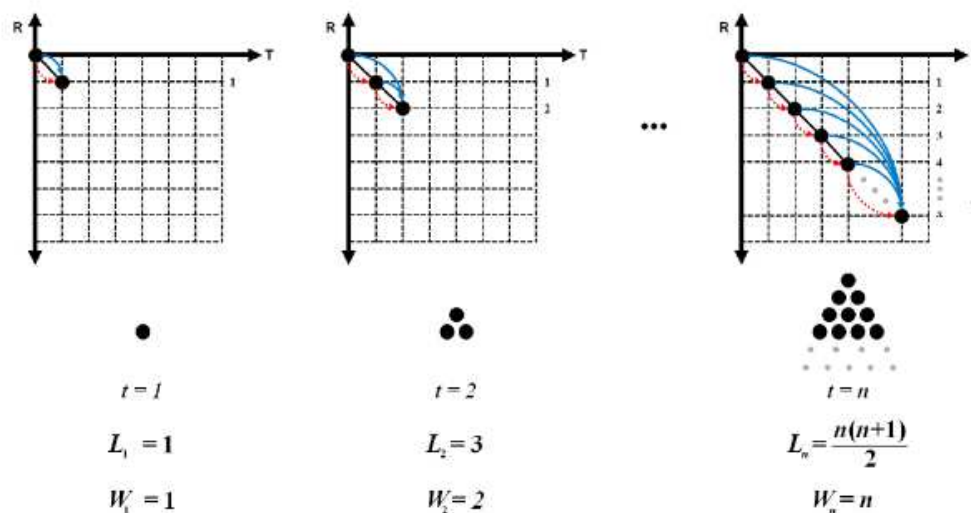
$$P(B_i) = \begin{cases} \frac{n-i}{n}, & q = \frac{1}{2} \\ 1 - \left(\frac{p}{q}\right)^{n-i}, & q \neq \frac{1}{2} \end{cases} \quad \forall i \in \{1, 2, \dots, n\}. \quad (2)$$

The reader interested in the proof of this theorem is invited to read the above reference or any of the many proofs available on GRP. Essentially, it consists of equating all of Player A's moves against Player B's moves in terms of the Up and Down probabilities.

To examine this in further detail, (1) has been plotted in Figure 3 for various values of  $P(A_i)$  and  $P(B_i)$  for when  $p \neq q$ . It is noted that (2) is simply the vertical reflection of (1) about the horizontal level  $P(A_i) = 1/2$ .

Figure 3 shows that since  $p + q = 1$ , as the probability of a coin toss being in the gambler's favor increases, so too does the gambler's probability of winning the game, albeit in a less and less significant way.

A gambler (or trader) has a finite amount of capital (or funds) at their disposal and so too does the ca-



Note:  $R$  = Rate,  $T$  = Time. In the 'worst case' scenario for a Bi-Directional grid trader, a strong up trend emerges with little or no volatility. Here it is noticed that the profits (dotted blue line) accumulate via a simple linear growth process and that the losses (solid red lines) accumulate via the Triangular number series.

**Figure 2.** GTP ruin accumulation process



sino (or brokerage firm). Even if a multi Billionaire (in USD) Trader wants to trade with a Brokerage with a net capital of \$200 Million (USD), the Billionaire will only be allowed to trade the maximum lot size, which is numerous multiples less than what the brokerage can support without going bankrupt, even though in rare cases, broker bankruptcy is possible and/or inevitable (Ahmed, 2017). It is thus assumed without any loss of generality that the trader has finite funds and that the broker has infinite funds. The impossibility of the gambler winning over the long run is certain, given a limit of the size of bets or a limit in the size of one's bankroll or the unavailability of a line of credit (Mitzenmacher & Upfal, 2005).

## 2.2. Grid Trading Problem (GTP) methodology

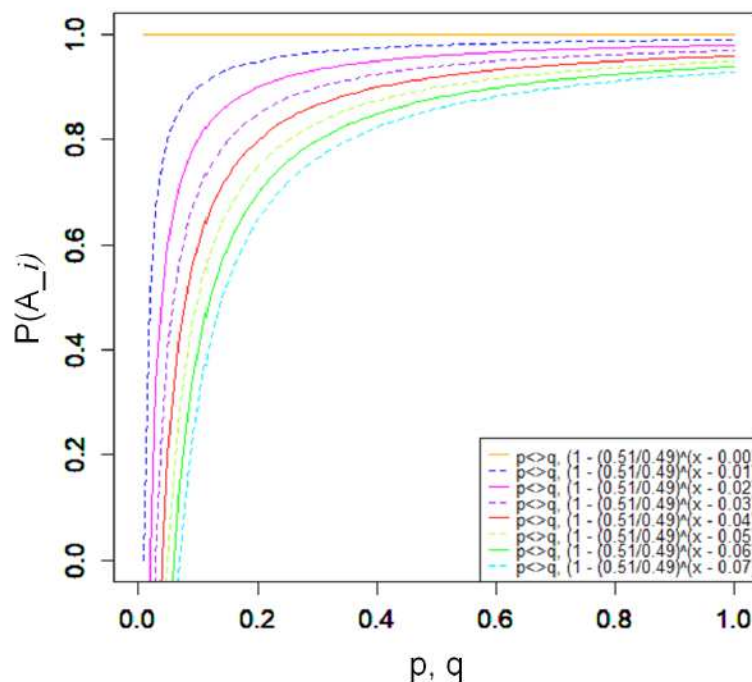
GTP involves the linear increase in profitable trades over time and the triangular number growth sequence in losing trades as and when each further grid level is reached (see Figure 2). We are interested in deriving the Probability of the

trader winning the GTP. We are now in a position to postulate the corresponding theorem for GTP.

**Theorem 2. Grid Trading Problem (GTP).** A grid Trader A and a Broker B have a total of  $n$  coins between them. Trader A starts with  $i$ -coins,  $1 \leq i \leq n-1$ , and makes a series of independent 1 coin bets each having probability  $P$  of winning  $\varphi$  coins and  $Q$  of losing  $\varphi$  coins. Let  $Q = 1 - P$ . The trading game ends when Trader A loses all of their coins or when their goal of winning  $n$  coins is reached. The objective is to determine A's ruin probability, that is, the chance of reaching state 0 assuming Trader A begins with  $i$  coins. The probability  $P(A_i)$  that Trader A will own all the  $n$  coins if Trader A starts with  $i$  coins and Broker B starts with  $n - i$  coins, at grid level  $x$ , is given by:

$$P(A_i(x)) = \frac{1 - \left(\frac{x+1}{2}\right)^i}{1 - \left(\frac{x+1}{2}\right)^n},$$

$$\forall_i \in \{1, 2, \dots, n\}, \quad \forall_{n,x} \in N,$$



Note: The plot for  $P(B_i)$  is the vertical reflection of  $P(A_i)$  about the horizontal line at 0.50.

**Figure 3.** GRP transition probabilities of  $P(A_i)$  with  $p \neq q$ ,  $p = P(U_p) = 0.49$ ,  
 $q = P(Down) = 0.51$

and the probability  $P(B_i)$  that Broker B will own all the  $n$  coins if Trader A starts with  $i$  coins and Broker B starts with  $n - i$  coins, at grid level  $x$ , is given by:

$$P(B_i(x)) = \frac{1 - \left(\frac{2}{x+1}\right)^{n-i}}{1 - \left(\frac{2}{x+1}\right)^n},$$

$$\forall_i \in \{1, 2, \dots, n\}, \quad \forall_{n,x} \in \mathbb{N}.$$

The proof of this theorem is beyond the scope of this journal, but essentially involves noticing from Figure 2 that GTP losses accumulate via the triangular number series. No matter whether the strong trend is bullish or bearish, substituting the triangular number series allows the GRP theorem to be adapted to the GTP theorem.

The probabilities  $P(A_i(x))$  for a given grid level  $x$  are graphed in Figure 4.

Figure 4 shows that as the trader reaches further and further grid levels, the probability of winning the trading game suddenly decays to zero, resulting in ruin. The sudden risk of ruin is mainly due to the triangular number series accumulation of losses with each further grid level reached, and so occurs later, since one can afford to keep trad-

ing to further grid levels, the more equity one has. Hence, Figure 4 is only to be used as a base or reference case for what would happen at further grid levels. The corresponding plot for  $P(B_i(x))$  is not shown here because it is the dual or reflection of the plot for  $P(A_i(x))$ . It is noted that in GTP,  $P(A_i(x)) + P(B_i(x)) = 1$ , just like in GRP, however, the use of limits is required to show this as  $x \rightarrow \infty$ , which can easily be verified.

This was further illustrated in Figure 9 in the results.

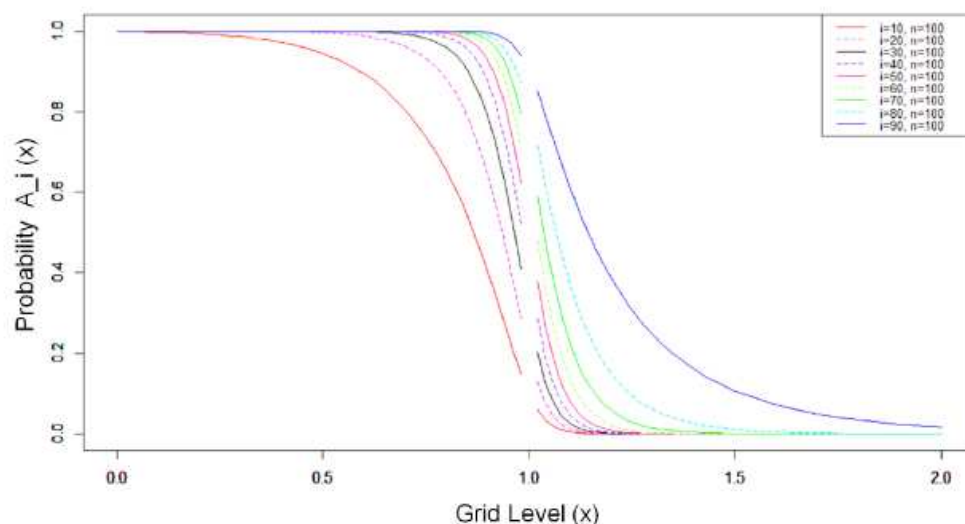
### 3. RESULTS

Having taken a theoretical approach in the above Methodology section, this study intends to complement this with results from an algorithmic Monte Carlo simulation approach.

#### 3.1. GRP simulations

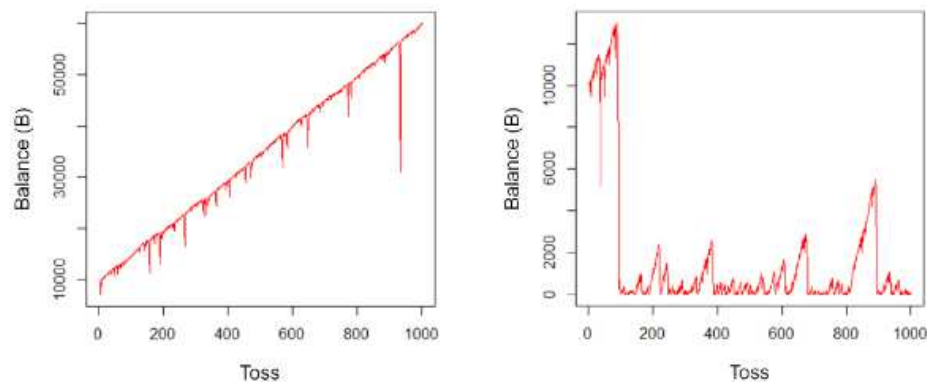
The GRP was implemented in the R programming language with two simulations shown in Figure 5.

Figure 5 shows that GRP can be both highly profitable and can also lead to ruin. When the Balance reaches zero, it is clear that there is no absorbing barrier, giving the gambler multiple



Note:  $i = \{0, 10, 20, \dots, 100\}$ ,  $n = 100$  noting the singularity at  $x = 1$ . For the given Broker amount of \$100, a range of the Trader's initial capital is plotted. The plot for  $P(B_i(x))$  is the vertical reflection of  $P(A_i(x))$  about the horizontal line at 0.50.

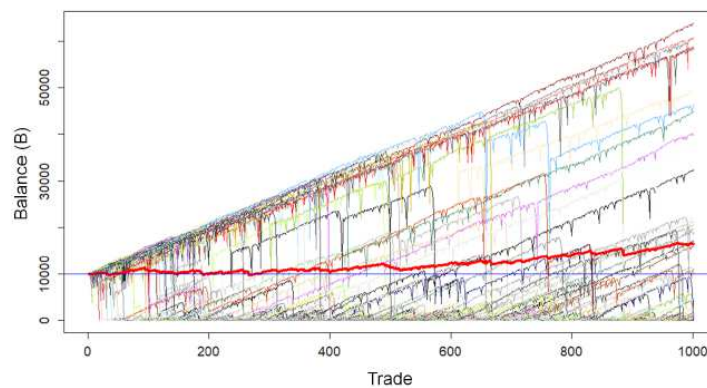
**Figure 4.** GTP transition probabilities of  $P(A_i(x))$  with  $P \neq Q$



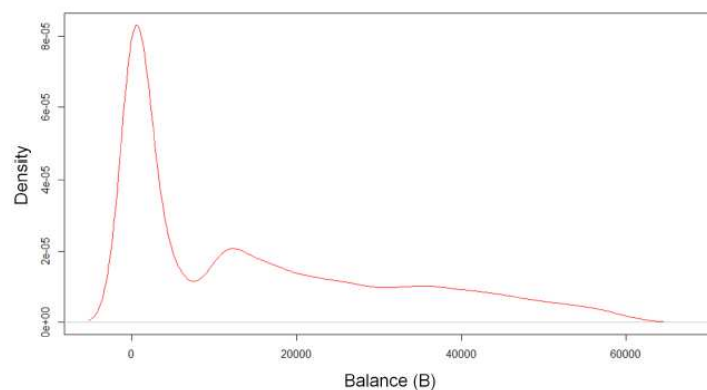
(a). 1 GRP Profitable Sample Path (b). 1 GRP Ruin Sample Path

Note: For the same starting balance of \$10,000 and the same number of 1,000 tosses, GRP can produce a spectrum of results, ranging from an ROI of +600% in (a), to an ROI of -100% in (b).

Figure 5. 2-sample GRP simulations



(a). 50 GRP Sample Paths



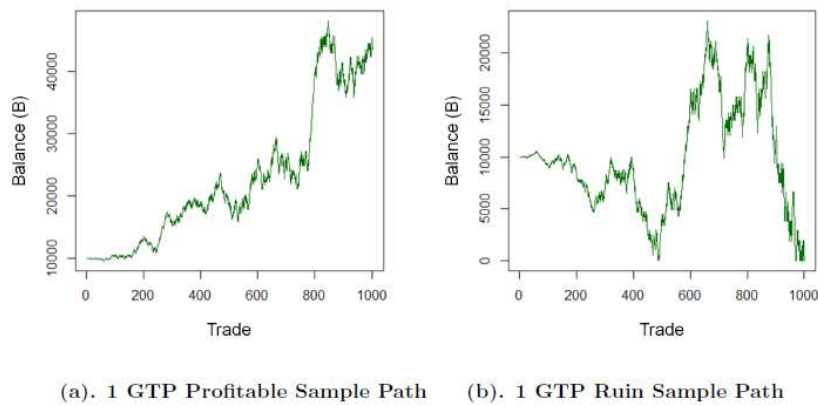
(b). Density Plot of 1,000 GRP Sample Paths

Figure 6. Multiple GRP simulations

opportunities to start again. Additional simulations are plotted in Figure 6 to further analyze the nature of the average path amongst multiple paths (in bold red), together with the resulting distribution.

Figure 6 and Figure 5 show that GRP results in a high frequency of linear balance growth paths that decay to zero (ruin), as per the distribution peak at Balance = 0. Whilst the average of these paths (shown in bold red in Figure 6(a)) also grows linear-





Note: For the same starting balance of \$10,000 and the same number of 1,000 trades, GTP can produce a spectrum of results, ranging from an ROI of +400% in (a), to an ROI of -100% in (b).

**Figure 7.** 2-sample GTP simulations

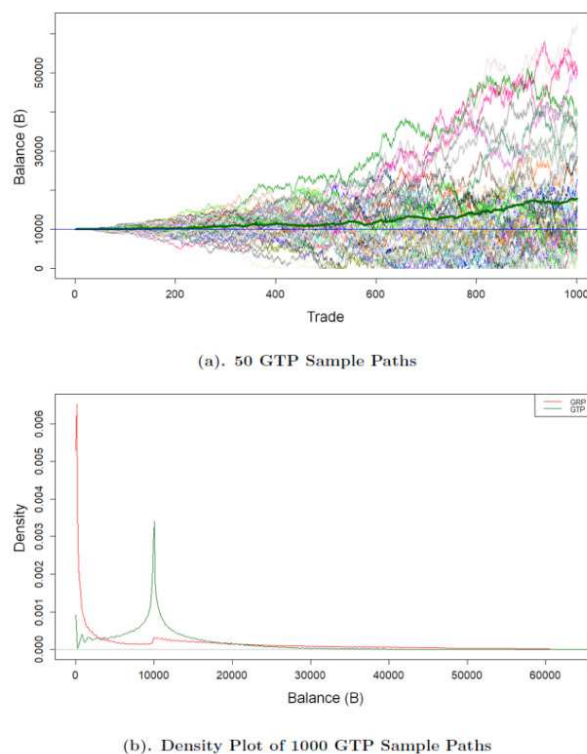
ly, there are many paths that suddenly result in ruin or near ruin. For the near ruin cases, there is enough capital remaining for the balance to sometimes recover back to the initial balance and go on to make significant returns.

### 3.2. GTP simulations

The GTP Theorem 2 was also implemented in the *R* programming language with two simulations shown in Figure 7.

From Figure 7, both simulations begin with the same \$10,000 starting balance as in GRP, but both (a) and (b) grow much higher than is typical for the GRP.

Figure 8 analyzes the nature of the average path amongst multiple paths, together with the resulting distribution. The simulation paths in Figure 8(a) show an exponential growth in Balance and this is also observed in the average of the paths (in bold green). In Figure 8(b), the density of GTP



**Figure 8.** Multiple GTP simulations

is overlaid with the density of GRP, showing that GTP has most of its simulations around the initial deposit amount, whereas GRP has most of its simulations around the 0 (ruin).

To further illustrate the financial growth potential of BGC strategies and GTP, they were coded into the popular MetaTrader 4.0 (MT4) trading platform, and a simulation was run on the EUR/USD currency pair over a one-year timeframe, as shown in Figure 9. This shows how BGC strategies work over time and how they can weather the volatility shocks over a reasonably significant period of time.

The other significant and original contribution of the results is that not only has GTP's superiority been proven via theorems, but is now shown heuristically via the simulations that grid trading is not a doomed GRP strategy, and that it is a rich baseline to be of real value to investment firms and traders alike. By adding some refinements to the strategy, such as researching when to optimally close out losing trades, the strategy can become even more profitable without increasing the risk.

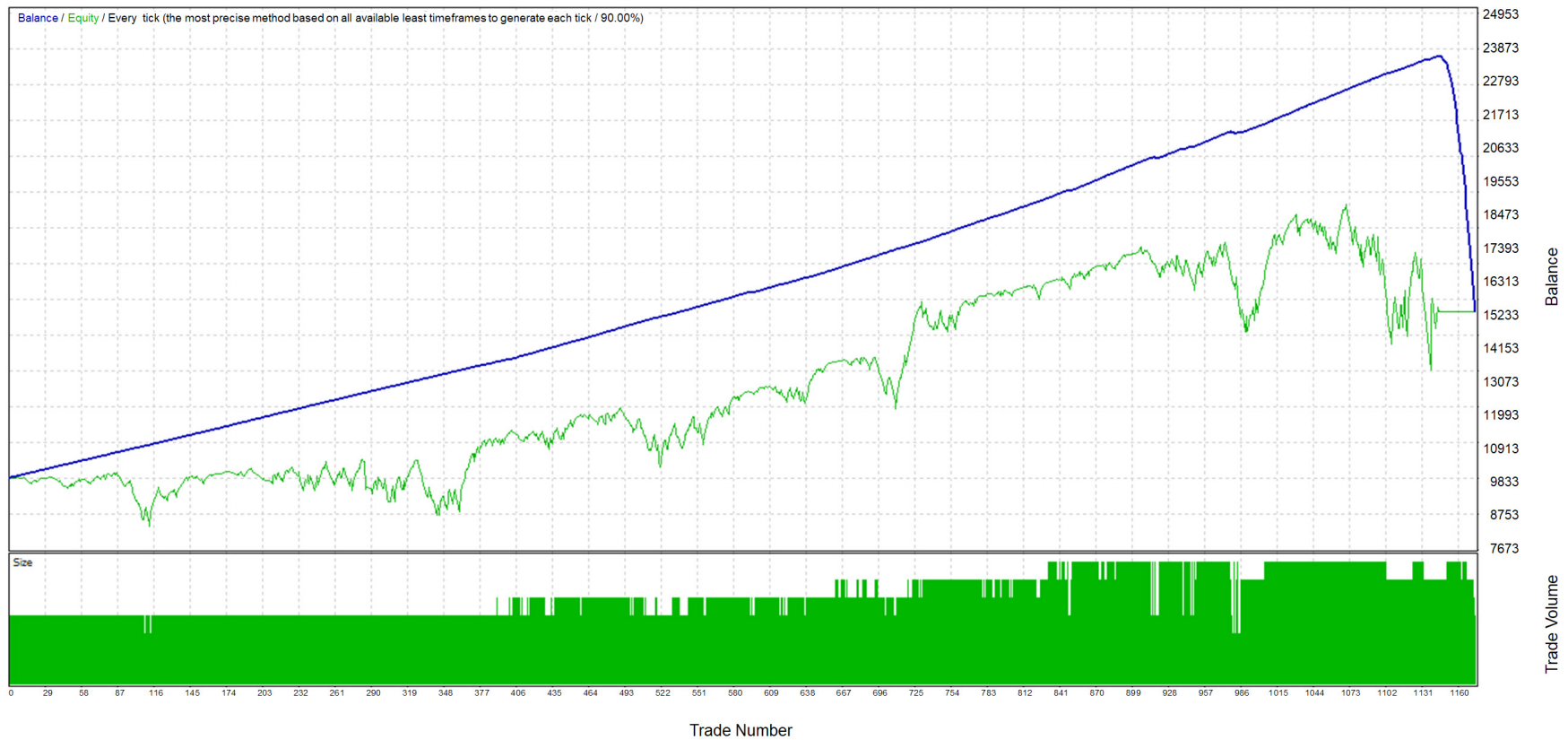
## 4. DISCUSSION

There are many reasons why grid trading is far more complex and profitable than the GRP.

1. The GRP involves a martingale framework of fair coin flips, where each outcome has a probability of  $1/2$ . In financial markets such as Foreign Exchange (FX) trade transactions, the more general semimartingale framework is required for GTP as each outcome ( $U = \text{Up}$ ,  $D = \text{Down}$ ) does not have a probability of  $1/2$  and also because this probability changes over time, due to numerous economic and financial drivers such as gross domestic product (GDP), quantitative easing (QE) and unemployment rates.
2. GRP involves doubling each wrong bet until the next outcome is in one's favor, where losses double at a rate of  $2^n$  in which  $n$  is the count of wrong bets in a losing streak. To contrast this, GTP experiencing a long trend with little volatility grows at the significantly slower Triangular number series  $n(n+1)/2$  rate and hence has a slower risk progression.

3. Unlike in GRP, in FX markets, central banks and regulators will enact monetary policy, which equates to trends having a bias to either last longer or shorter than what would be expected from a random (martingale) framework.
4. The supply and demand dynamics formed by the buying and selling of financial assets by traders means that as a trend emerges, more traders are likely to buy (or sell) into the up (or down) trend respectively. Consequently, the trend is likely to continue for a longer period of time. Eventually, the traders will start to sell (or buy) respectively to exit their positions either to take profit and get out and/or because they think that the trend has run out of momentum or that the trend has ended. Traders that entered too late in the trend will sell (or buy) respectively to minimize their losses, and this forces the price rate to adjust to a new equilibrium point.
5. GTP involves something not available in the GRP:
  - a. the ability to close down some or all trades when the system is in profit, and then start the grid system again, forming a favorable positive cash-flow cycle;
  - b. closing down one or a small number of losing trade(s) at any time to minimize the risk that some trade(s) become too big;
  - c. adjusting one's trading volume or trade size to 'scale in' or 'scale out' of a trade so that effectively one can increase (or decrease) one's profit without increasing one's risk any further over time.

The results not only support the theorem that GTP can be very profitable, they also provide practical applications, such as simulating when GTP is starting to get too risky, so that the system can be shut down in profit, or various trades can be closed to more likely avoid ruin. Such an 'early warning' simulation system can give portfolio managers and quants a way of simulating fewer discrete scenarios, whereas other strategies simply have too many continuous parameter combinations to be able to be of practical use.



Blue Line = Balance, Green Line = Equity = Balance + Open Profit.

*Note:* As the system is closed down at the end, then all losing trades cause the exponentially growing balance to become reduced to where the equity. This is in *{it now way}* a ruin event but instead shows a CAGR of 52%.

**Figure 9.** Sample Positive Growth Path of a Grid Trader in MT4

## CONCLUSION

This paper has extended the concepts of the Gambler's Ruin Problem (GRP) to the significantly more complex stochastic Grid Trading Problem (GTP). A novel theorem of grid trading is proposed, which demonstrates that GTP will ultimately ruin the trader (just like in the GRP) albeit at a significantly slower rate. Under such more favorable conditions of GTP, it has been shown that the semimartingale strategies of grid trading can outperform the martingale strategies of GRP. This reduced ruin rate provides the trader more time to grow their equity and get out of the market whilst observing less sudden drops to their equity due to large losses accumulated via GRP's martingale doubling approach.

Whilst the risk of ruin is ever present in trading and cannot be eliminated, no matter how sophisticated one can make one's trading strategy, this paper shows that the superior returns of grid trading can justify the risk for certain investors, traders, banks, hedge funds and other financial institutions that have requirements to dynamically hedge and profit from their exposure to financial markets. These measures that one can adopt better ensure that the system is less likely to end in ruin.

This paper paves the way for future research in this rich field of economics and finance. For example, banks that have FX risk due to their large corporate clients' position(s) in a particular currency pair can more dynamically hedge and profit from the other side of mathematics, their risk exposure. This research effectively automates the hedging of portfolios by being able to respond to dynamic fluctuations in price movements freeing up traders to become portfolio managers.

## AUTHOR CONTRIBUTIONS

Conceptualization: Aldo Taranto, Shahjahan Khan.  
Data curation: Aldo Taranto.  
Formal analysis: Aldo Taranto.  
Investigation: Aldo Taranto.  
Methodology: Aldo Taranto, Shahjahan Khan.  
Project administration: Aldo Taranto.  
Resources: Aldo Taranto, Shahjahan Khan.  
Software: Aldo Taranto.  
Supervision: Shahjahan Khan.  
Validation: Aldo Taranto.  
Visualization: Aldo Taranto.  
Writing – original draft: Aldo Taranto.  
Writing – review & editing: Aldo Taranto, Shahjahan Khan.

## ACKNOWLEDGEMENT

Aldo Taranto was supported by an Australian Government Research Training Program (RTP) Scholarship. The authors would like to thank A/Prof. Ravinesh C. Deo and A/Prof. Ron Addie of the University of Southern Queensland for their invaluable advice on refining this paper.

## REFERENCES

1. Admiral Markets. (2017). *Forex Grid Trading Strategy Explained*. Retrieved from <https://admiral-markets.com/education/articles/forex-strategy/forex-grid-trading-strategy-explained>
2. Ahmed, U. (2017). *How Forex Brokers Went Bankrupt Overnight amid EURCHF Flash Crash*. Retrieved from <https://www.leaprate.com/news/how-forex-brokers-went-bankrupt-overnight-amid-eurchf-flash-crash-info-graphic/>
3. Biagini, F., Guasoni, P., & Pratelli, M. (2000). Mean-Variance Hedging for Stochastic Volatility Models. *Mathematical Finance*, 10, 109-123.
4. Czichowsky, C., Muhle-Karbe, J., & Schachermayer, W. (2012). *Transaction Costs, Shadow Prices, and Connections to Duality*. Retrieved from <https://www.semanticscholar.org/paper/Transaction-Costs%2C-Shadow-Prices%2C-and-Connections-Czichowsky-Muhle-Karbe/b455f0ff34d052ff1764d07d6419287f76294b19>
5. Davis, M., & Norman, A. (1990). Portfolio Selection with Transaction Costs. *Mathematics of Operations Research*, 15, 676-713. Retrieved from <https://pdfs.semanticscholar.org/05d9/9ef6e8aab39625ca5c57b6e790fae1c479d3.pdf>
6. De Moivre, A. (1712). De Mensura Sortis, Seu, de Probabilitate Eventuum in ludis a Casu Fortuito Pendentibus. *Philosophical Transactions*, 27, 213-264. <https://doi.org/10.1098/rstl.1710.0018>
7. Dumas, B., & Luciano, E. (1991). An Exact Solution to a Dynamic Portfolio Choice Problem Under Transaction Costs. *Journal of Finance*, 46(2), 577-595. Retrieved from <https://www.jstor.org/stable/2328837?seq=1>
8. DuPloy, A. (2008). *The Expert4x, No stop, Hedged, Grid Trading System and The Hedged, Multi-Currency, Forex Trading System*. Retrieved from <https://c.mql5.com/forextds/forum/54/grid1.pdf>
9. DuPloy, A. (2010). *Expert Grid Expert Advisor User's Guide. September 21*. Retrieved from <https://gridtrendmultiplier.com/>
10. Edwards, A. (1983). Pascal's Problem: The 'Gambler's Ruin'. International Statistical Review. *Revue Internationale de Statistique*, 51(1), 73-79. Retrieved from <https://www.jstor.org/stable/1402732?seq=1>
11. El-Shehawey, M. (2000). Absorption Probabilities for a Random Walk Between Two Partially Absorbing Boundaries. *Journal of Physics A: Mathematical and General*, 33(49), 9005-9013. Retrieved from <https://iopscience.iop.org/article/10.1088/0305-4470/33/49/301>
12. Feller, W. (1968). *An Introduction to Probability Theory and Its Applications*, 1 (3<sup>rd</sup> ed.). Wiley International Publishing.
13. Fleming, W., & Hernández Hernández, D. (2003). An Optimal Consumption Model with Stochastic Volatility. *Finance and Stochastics*, 7(2), 245-262. Retrieved from <https://link.springer.com/article/10.1007/s007800200083>
14. Forex Strategies Work. (2018). *Grid Trading Strategy*. Retrieved from <https://www.forexstrategies-work.com/grid-trading-strategy/>
15. Guasoni, P., & Muhle-Karbe, J. (2012). *Portfolio Choice with Transaction Costs: A User's Guide*. Retrieved from <https://arxiv.org/abs/1207.7330>
16. Harris, M. (1998). *Grid Hedging Currency Trading*. Retrieved from <https://www.forexfactory.com/attachment.php?1240107?attachmentid=1240107&d=1374712669>
17. King, J. (2010). *ForexGridMaster v3.01 Manual*. Retrieved from [https://mafiadoc.com/queue/forexgridmaster-v301-manual-for-exgridmastercomforex\\_59c762301723ddf980311864.html](https://mafiadoc.com/queue/forexgridmaster-v301-manual-for-exgridmastercomforex_59c762301723ddf980311864.html)
18. King, J. (2015). *ForexGridMaster 5.1 Advanced Manual. February 5*. Retrieved from <https://www.forexgridmaster.com/download/forexgridmaster-advanced-v5-2-manual/>
19. Kmet, A., & Petkovssek, M. (2002). Gambler's Ruin Problem in Several Dimensions. *Advances in Applied Mathematics*, 28(2), 107-118. <https://doi.org/10.1006/aama.2001.0769>
20. Lefebvre, M. (2008). The Gambler's Ruin Problem for a Markov Chain Related to the Bessel Process. *Statistics & Probability Letters*, 78(15), 2314-2320. <https://doi.org/10.1016/j.spl.2008.02.009>
21. Lengyel, T. (2009a). Gambler's Ruin and Winning a Series by m Games. *Annals of the Institute of Statistical Mathematics*, 63(1), 181-195. Retrieved from <https://sites.oxy.edu/lengyel/papers/AISM%20paper%2008-132%20revised2.pdf>
22. Lengyel, T. (2009b). The Conditional Gambler's Ruin Problem with Ties Allowed. *Applied Mathematics Letters*, 22(3), 351-355. <https://doi.org/10.1016/j.aml.2008.04.007>
23. Merton, R. (1971). Optimum consumption and portfolio rules in a continuous-time model. *Journal of Economic Theory*, 3, 373-413. [https://doi.org/10.1016/0022-0531\(71\)90038-X](https://doi.org/10.1016/0022-0531(71)90038-X)
24. Mitzenmacher, M., & Upfal, E. (2005). *Probability and Computing: Randomized Algorithms and Probabilistic Analysis*. Cambridge University Press, 298. Retrieved from <https://www.amazon.com/Probability-Computing-Randomized-Algorithms-Probabilistic/dp/0521835402>
25. Muhle-Karbe, J., & Liu, R. (2012). *Portfolio Selection with Small Transaction Costs and Binding Portfolio Constraints*. Retrieved from [https://www.researchgate.net/publication/225027508\\_Portfolio\\_Selection\\_with\\_Small\\_Transaction\\_Costs\\_and\\_Binding\\_Portfolio\\_Constraints](https://www.researchgate.net/publication/225027508_Portfolio_Selection_with_Small_Transaction_Costs_and_Binding_Portfolio_Constraints)
26. Oksendal, B. (1995). *Stochastic Differential Equations: An*



- Introduction with Applications*. New York: Springer. Retrieved from <https://www.springer.com/gp/book/9783540047582>
27. Pukthuanthong-Le, K., Levich, R., & Thomas, III L. (2007). Do Foreign Exchange Markets Still Trend? *Journal of Portfolio Management*, 34, 114-118. Retrieved from <http://people.stern.nyu.edu/rlevich/wp/PLT1.pdf>
  28. Rocha, A., & Stern, F. (2004). The Asymmetric n-Player Gambler's Ruin Problem with Equal Initial Fortunes. *Advances in Applied Mathematics*, 33(3), 512-530. <https://doi.org/10.1016/j.aam.2003.07.005>
  29. Rogers, L., & Stapleton, E. (2002). Utility Maximisation with Time-Lagged Trading. *Computational Methods in Decision-Making, Economics and Finance*, 249-269. Kluwer.
  30. Schweizer, M. (2010). *Mean-Variance Hedging*. *Encyclopedia of Quantitative Finance*. Wiley. Retrieved from <https://pdfs.semanticscholar.org/d047/cbed33d723f7c0213f9b167ac29dfde08441.pdf>
  31. Shoesmith, E. (1986). Huygens' Solution to the Gambler's Ruin Problem. *Historia Mathematica*, 13(2), 157-164. [https://doi.org/10.1016/0315-0860\(86\)90028-5](https://doi.org/10.1016/0315-0860(86)90028-5)
  32. Song, S., & Song, J. (2013). A Note on the History of the Gambler's Ruin Problem. *Communications for Statistical Applications and Methods*, 20(2), 157-168. Retrieved from <http://koreascience.or.kr/article/JAKO201311637859390.page>
  33. Thomson, R. (2005). The Pricing of Liabilities in an Incomplete Market using Dynamic Mean-Variance Hedging. *Insurance: Mathematics and Economics* 36, 441-455. Retrieved from [https://www.researchgate.net/publication/4959044\\_The\\_pricing\\_of\\_liabilities\\_in\\_an\\_incomplete\\_market\\_using\\_dynamic\\_mean-variance\\_hedging](https://www.researchgate.net/publication/4959044_The_pricing_of_liabilities_in_an_incomplete_market_using_dynamic_mean-variance_hedging)
  34. Vila, J., & Zariphopoulou, T. (1997). Optimal Consumption and Portfolio Choice with Borrowing Constraints. *Journal of Economic Theory*, 77, 402-431. Retrieved from <https://web.ma.utexas.edu/users/zariphop/pdfs/TZ-17.pdf>
  35. Wolf, M. (2008). Why Today's Hedge Fund Industry May not Survive. *Financial Times*, 18(March). Retrieved from <https://www.ft.com/content/c8941ad4-f503-11dc-a21b-000077b07658>